

Technical Data Data Sheet N0030, Rev. A MBR1045CTP

Green Products

MBR1045CTP SCHOTTKY RECTIFIER

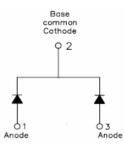
Applications:

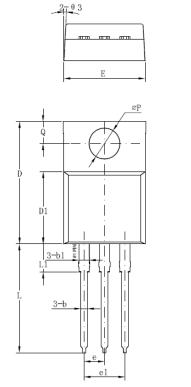
- Switching power supply
- Converters
- Free-Wheeling diodes
- Reverse battery protection

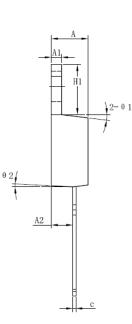
Features:

- 150 °C T_J operation
- Center tap configuration
- Low forward voltage drop
- High purity, high temperature epoxy encapsulation for enhanced mechanical strength and moisture resistance
- High frequency operation
- Guard ring for enhanced ruggedness and long term reliability
- This is a Pb Free Device
- All SMC parts are traceable to the wafer lot
- Additional testing can be offered upon request

Mechanical Dimensions: In mm







Symbol	Dimensions in millimeters			
- j	Min Typical		Max	
Α	4.42	4.57	4.72	
A1	1.17	1.27	1.37	
A2	2.59	2.69	2.89	
b	0.71	0.81	0.96	
b1		1.27		
С	0.36	0.38	0.61	
D	14.94	15.24	15.54	
D1	8.85	9.00	9.15	
E	10.01	10.16	10.31	
е		2.54		
e1		5.06		
H1	6.04	6.24	6.44	
L	12.7	13.56	13.78	
L1		3.5		
ΦP	3.74	3.84	4.04	
Q	2.54	2.74	2.94	
Θ1		7°		
Θ2		3°		
Θ3		4 °		

OPTION 1(HD)

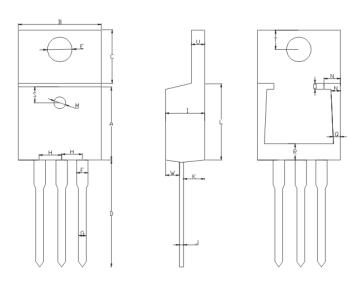
- China Germany Korea Singapore United States
- http://www.smc-diodes.com sales@ smc-diodes.com •



MBR1045CTP

Technical Data Data Sheet N0030, Rev. A

Green Products



A:8,5±0,5	B: 9, 5 ± 0 , 5	C:6.4 ± 0.5	D:14.1±1
E: 3, 84 ± 0, 03	F:1.27±0.03	G:0.85±0.10	H:2.54±0.025
I:4.6±0.5	J:0.38±0.015	K:2.75±025	L:9.0 \pm 0.5
M:1.5±0.05	N: 1. 8±0. 05	$0:0.5 \pm 0.05$	$P:1.2\pm0.05$
Q:0,9±0,05	R: 3, 2 ± 0 , 05	S:1.55±0.05	$T:2.8\pm0.15$
U: 1. 27 ± 0.05	W:1.27±0.03		


OPTION 2(SR)

TO-220AB



Technical Data Data Sheet N0030, Rev. A

Marking Diagram:



Where XXXXX is YYWWL

MBR1045CTP

Green Products

MBR	= Device Type
10	= Forward Current (10A)
45	= Reverse Voltage (45V)
CTP	= Configuration
SSG	= SSG
ΥY	= Year
WW	= Week
L	= Lot Number

Cautions: Molding resin Epoxy resin UL:94V-0

Ordering Information:

Device	Package	Shipping
MBR1045CTP	TO-220AB (Pb-Free)	50pcs / tube

For information on tape and reel specifications, including part orientation and tape sizes, please refer to our Tape and Reel Packaging Specification.

Maximum Ratings:

Characteristics	Symbol	Condition	Max.	Units
Peak Inverse Voltage	V _{RWM}	-	45	V
Average Forward Current	I _{F(AV)}	50% duty cycle @T _C = 105°C, rectangular wave form	10	A
Peak One Cycle Non- Repetitive Surge Current (per leg)	I _{FSM}	8.3 ms, half Sine pulse	125	A



MBR1045CTP

Technical Data Data Sheet N0030, Rev. A

Green Products

Electrical Characteristics:

Characteristics	Symbol	Condition	Max.	Units
Forward Voltage Drop	V _{F1}	@ 5A, Pulse, T _J = 25 °C	0.70	V
(per leg) *	V_{F2}	@ 5A, Pulse, T _J = 125 °C	0.57	V
Reverse Current (per leg) *	I _{R1}	$@V_{R} = rated V_{R}$	1.0	mA
		T _J = 25 °C		
	I _{R2}	$@V_{R} = rated V_{R}$	15	mA
		T _J = 125°C		
Junction Capacitance	CT	@V _R = 5V, T _C = 25 °C	300	pF
(per leg)		f _{SIG} = 1MHz		
Typical Series Inductance	Ls	Measured lead to lead 5 mm from	8.0	nH
(per leg)		package body		
Voltage Rate of Change	dv/dt	-	10,000	V/µs

* Pulse Width < 300 μ s, Duty Cycle <2%

Thermal-Mechanical Specifications:

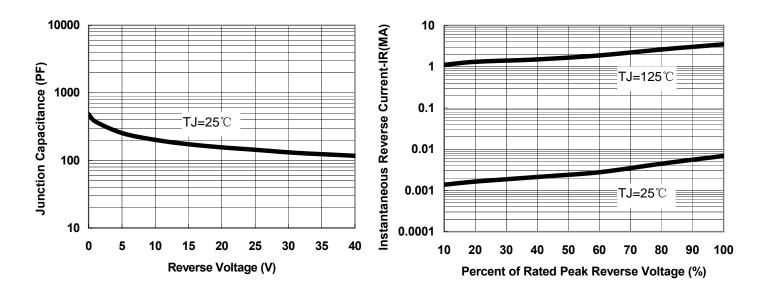
Characteristics	Symbol	Condition	Specification	Units
Junction Temperature	TJ	-	-55 to +150	°C
Storage Temperature	T _{stg}	-	-55 to +150	°C
Maximum Thermal Resistance Junction to Case	R _{θJC}	DC operation	2.0	°C/W
Maximum Thermal Resistance, Junction to Case(Per package)	$R_{\theta JC}$	DC operation	1.0	°C/W
Maximum Thermal Resistance, Case to Heat Sink	$R_{ hetaCS}$	Mounting surface, smooth and greased (only for TO-220)	0.50	°C/W
Approximate Weight	wt	-	2	g
Case Style		TO-220AB		



MBR1045CTP

Technical Data Data Sheet N0030, Rev. A

Green Products







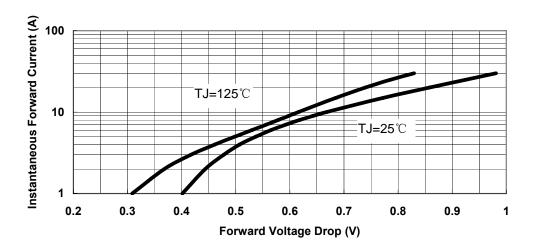


Fig.3-Typical Instantaneous Forward Voltage Characteristics



Technical Data Data Sheet N0030, Rev. A

MBR1045CTP

Green Products

DISCLAIMER:

1- The information given herein, including the specifications and dimensions, is subject to change without prior notice to improve product characteristics. Before ordering, purchasers are advised to contact the SMC - Sangdest Microelectronics (Nanjing) Co., Ltd sales department for the latest version of the datasheet(s).

2- In cases where extremely high reliability is required (such as use in nuclear power control, aerospace and aviation, traffic equipment, medical equipment, and safety equipment), safety should be ensured by using semiconductor devices that feature assured safety or by means of users' fail-safe precautions or other arrangement.

3- In no event shall SMC - Sangdest Microelectronics (Nanjing) Co., Ltd be liable for any damages that may result from an accident or any other cause during operation of the user's units according to the datasheet(s). SMC - Sangdest Microelectronics (Nanjing) Co., Ltd assumes no responsibility for any intellectual property claims or any other problems that may result from applications of information, products or circuits described in the datasheets.

⁴- In no event shall SMC - Sangdest Microelectronics (Nanjing) Co., Ltd be liable for any failure in a semiconductor device or any secondary damage resulting from use at a value exceeding the absolute maximum rating.

5- No license is granted by the datasheet(s) under any patents or other rights of any third party or SMC - Sangdest Microelectronics (Nanjing) Co., Ltd.

6- The datasheet(s) may not be reproduced or duplicated, in any form, in whole or part, without the expressed written permission of SMC - Sangdest Microelectronics (Nanjing) Co., Ltd.

7- The products (technologies) described in the datasheet(s) are not to be provided to any party whose purpose in their application will hinder maintenance of international peace and safety nor are they to be applied to that purpose by their direct purchasers or any third party. When exporting these products (technologies), the necessary procedures are to be taken in accordance with related laws and regulations.